
# 2024

BUILD A LIFE OR A BUSINESS IN A PLACE WHERE YOU CAN REALLY SHINE. DISCOVER WHAT'S POSSIBLE IN THE ALEXANDRIA AREA.







### **\***ALEXANDRIA AREA STATS:


|                                   | YES NO  |
|-----------------------------------|---------|
| Hunting, Fishing, Lake Life & Fun | . 🗹 🗀   |
| Nationally Acclaimed Healthcare   | 🗹 🗆 🔎   |
| Traffic Jams                      | . 🗆 🔽   |
| Fresh Air                         |         |
| Art Centers, Museums & Theatres   | . 🗹 🗀 📗 |
| Shopping & Conveniences           | . 🗹 🗀   |
| Short Commutes                    | . 🗸 🗆   |

| YES                              | NO     |
|----------------------------------|--------|
| Nationally Acclaimed High School |        |
| Friendly Folks                   |        |
| Quick Access to the City         | $\Box$ |
| Business Opportunities           |        |
| Employment Opportunities         |        |
| Local Support                    |        |
| Starry Skies                     |        |



14 MIN
AVERAGE WORK
COMMUTE

WINERIES,
BREWERIES,
DISTILLERIES,
UPSCALE EATERIES,
PUBS, & CAFES!



The strengths of the Alexandria area set this region apart as one of the leading micropolitans in Minnesota and the Upper Midwest.

## YOU SHOULD BE HERE. COME JOIN US!

# GROW YOUR BUSINESS WITH US. "There's a different level of life & energy happening here. It's special."

### **SAMUEL HERZOG**

FERGUS FALLS TRANSPLANT AND DEVELOPER WITH UNIQUE OPPORTUNITIES, LLC

### **BUSINESS LANDSCAPE**

231 ALEXANDRI TECHNICAL COMMUNIT ARROWWOOD COLLEGE

906 ALOMERE HEALTH

328 DOUGLAS COUNTY

292 AAGARD

354 ALEXANDRIA INDUSTRIES TOP 10
LARGEST EMPLOYERS

DOUGLAS COUNTY EMPLOYEES ONLY SOURCE: INDIVIDUAL BUSINESS SUBMISSIONS

355 3M

> 529 KNUTE NELSON

ALEXANDRIA
PUBLIC SCHOOLS
MISSIONS

711
DOUGLAS MACHINE

### **\*** HOTTEST BUSINESS OPPORTUNITIES IN THE AREA:

- ✓ Manufacturing
- ✓ Hospitality
- ✓ Healthcare
- √ Housing Development
- ✓ Childcare Services
- ✓ Specialty Restaurants

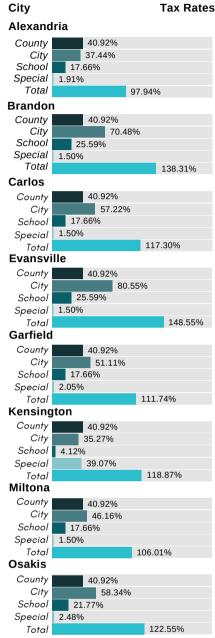
### INDUSTRY CHARACTERISTICS

| Industry   | 2023<br>Establishments | 2023<br>Jobs |
|--|------------------------|--------------|
| Construction   | 199                    | 1306         |
| Retail Trade   | 192                    | 2615         |
| Health Care & Social<br>Assistance                   | 160                    | 3293         |
| Accommodation & Food Service                         | 121                    | 1895         |
| Professional, Scientific & Technical Service         | 96                     | 418          |
| Manufacturing  | 90                     | 3874         |
| Finance & Insurance                                  | 86                     | 629          |
| Administrative & Support Services                    | 67                     | 483          |
| Wholesale Trade                                      | 63                     | 1014         |
| Transportation &<br>Warehousing                      | 52                     | 304          |
| Repair & Maintenance                                 | 52                     | 215          |
| Real Estate, Rental &<br>Leasing                     | 43                     | 177          |
| Arts, Entertainment & Recreation                     | 42                     | 338          |
| Public Administration                                | 36                     | 578          |
| Personal & Laundry<br>Services                       | 36                     | 156          |
| Religious, Grantmaking,<br>Civic, Professional, etc. | 32                     | 365          |
| Educational Services                                 | 28                     | 1518         |
| Agriculture  | 20                     | 106          |
| Information  | 15                     | 275          |
| Waste Management & Remediation Service               | 11                     | 89           |
| Utilities  | 8                      | 96           |

SOURCE: MN DEED LABOR MARKET INFORMATION DATA FROM 02 OF 2023

### **ECONOMIC INDICATORS**

### TAX EXTENSION RATES

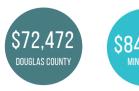


### **AVERAGE WEEKLY WAGES**

|                                 | Wages<br>per Week |
|---------------------------------|-------------------|
| Finance & Insurance             | \$1,844           |
| Pro, Sci, & Tech Services       | \$1,309           |
| Construction                    | \$1,294           |
| Manufacturing                   | \$1,236           |
| Wholesale Trade                 | \$1,223           |
| Health Care & Social Assistance | \$1,137           |
| Public Administration           | \$1,134           |
| Educational Services            | \$925             |
| Retail Trade                    | \$639             |
| Accommodation & Food Service    | \$431             |
| All Industries                  | \$1008            |

### **INCOME & EARNINGS**

### Median Household Income





SOURCE: U.S. CENSUS BUREAU DATA FROM JULY 2022

### LENDING ENVIRONMENT

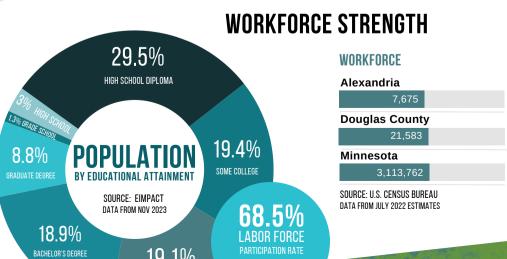
DATA FROM Q2 OF 2023

SOURCE: MN DEED LABOR MARKET INFORMATION

| Institution                           | 2022<br>Deposits | 2023<br>Deposits | 2022-2023<br>Difference |
|---------------------------------------|------------------|------------------|-------------------------|
| American National Bank                | \$28, 137,000    | \$22,814,00      | -19%                    |
| Bell Bank                             | \$214,415,000    | \$211,716,000    | -1%                     |
| Bremer Bank National Association      | \$448,662,000    | \$422,902,000    | -6%                     |
| First Security Bank of Evansville     | \$20,075,000     | \$22,425,000     | 12%                     |
| First Western Bank & Trust            | \$122,534,000    | \$118,296,000    | -3%                     |
| Gate City Bank                        | \$32,305,000     | \$28,404,000     | -12%                    |
| Glenwood State Bank                   | \$158,050,000    | \$175,401,000    | 11%                     |
| Hometown Community Bank               | \$12,136,000     | \$18,660,000     | 54%                     |
| Kensington Bank                       | \$58,556,000     | \$64,417,000     | 10%                     |
| Neighborhood National Bank            | \$52,681,000     | \$46,1009,000    | -12%                    |
| The First National Bank of Osakis     | \$76,995,000     | \$75,247,000     | -2%                     |
| US Bank National Association          | \$79,815,000     | \$79,327,000     | -1%                     |
| Vantage Bank                          | \$41,846,000     | \$41,822,000     | 0%                      |
| Viking Bank                           | \$165,899,000    | \$173,669,000    | 5%                      |
| Wells Fargo Bank National Association | \$149,084,000    | \$139,011,000    | -7%                     |
| Total Douglas County Deposits         | \$1,661,190,00   | \$1,640,265,000  | -1%                     |
| COLIDER, FDIC COV                     |                  |                  |                         |

SOURCE: FDIC.GOV Data from June 2023

SOURCE: DOUGLAS COUNTY DATA FROM 2023



SOURCE: EIMPACT Data from aug 2023

ASSOCIATES DEGREE

### **POPULATION**

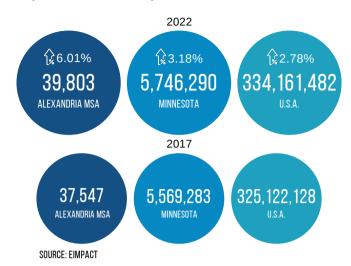
### **AGES**

### **Population Change by Age Group**

| Age Cohort      | 2017  | 2022  | % Change |
|-----------------|-------|-------|----------|
| Under 5 years   | 2,166 | 2,190 | 1.10%    |
| 5-9 years       | 2,205 | 2,324 | 5.40%    |
| 10-14 years     | 2,355 | 2,416 | 2.59%    |
| 15-19 years     | 2,043 | 2,284 | 11.80%   |
| 20-29 years     | 4,071 | 4,052 | -0.47%   |
| 30-39 years     | 4,432 | 4,564 | 2.98%    |
| 40-49 years     | 3,981 | 4,317 | 8.44%    |
| 50-59 years     | 5,144 | 4,732 | -8.01%   |
| 60-69 years     | 5,346 | 6,014 | 12.50%   |
| 70+ years       | 5,804 | 6,775 | 16.73%   |
| SOURCE: EIMPACT |       |       |          |

### **GROWTH**

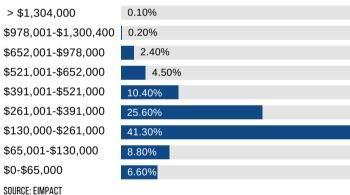
### **Population Growth Comparison**



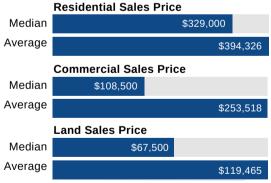
### HOUSING OPPORTUNITIES

### **HOME VALUES**

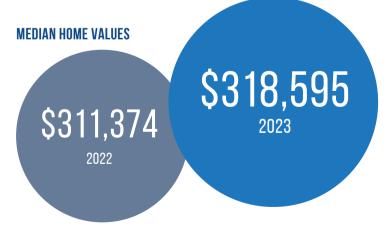
### Home Price and Distribution







SOURCE: GREATER ALEXANDRIA AREA ASSOCIATION OF REALTORS DATA FROM DECEMBER 2023



SOURCE: NATIONAL ASSOCIATION OF REALTORS DATA FROM 01 OF 2023.



# WE'RE HERE TO HELP YOU SUCCEED.

When you're building a business around here, you'll find all the support you need at the Alexandria Area Economic Development Commission - for FREE.

### CONTACT US FOR FREE SUPPORT WITH:

- Consultation
- Site Selection
- Business Startup Coaching
- · Business Management Coaching
- Valuable Business Incentives

# BRING YOUR DREAMS TO ALEXANDRIA. WATCH THEM THRIVE.



324 BROADWAY STREET SUITE 101 ALEXANDRIA, MN 320-763-4545 LIVINGALEXAREA.ORG

FOR CONTINUED DEMOGRAPHIC UPDATES VISIT LIVINGALEXAREA.ORG/DEMOGRAPHICS/